

**Color Variants** BS451111 Stainless steel-backed full glass door Width 60 cm

# Included accessories

1 x arid. 1 x pluggable meat probe 1 x STS tray. punched. 40 mm deep. 1 x STS tray. unpunched.

# BS451111 Combi-steam oven 400 series Stainless steel-backed full glass door Width 60 cm left-hinged Controls at the top



Handleless door / automatic door opening Water tank for fresh and waste water Cleaning system, fully automatic Large cavity 2 LED light sources, perfect illumination on all levels External steam generation Steaming without pressure Hot air 30 °C to 230 °C can be combined with chosen humidity level of 0%, 30%, 60%, 80% or 100% Sous-vide cooking with accurate temperature regulation Full surface grill behind glass ceramic, combinable with circulated air up to 230 °C and steam Automatic programmes Core temperature probe with estimation of cooking time Hot air fan rotates in both directions for ideal heat distribution TFT touch display Panel-free appliance with surface control module Electronic temperature control from 30 °C to 230 °C Net volume 50 litres

# Heating methods

Hot air + 100 % humidity. Hot air + 80 % humidity. Hot air + 60 %humidity. Hot air + 30 % humidity. Hot air + 0 % humidity. Low temperature cooking. Sous-vide cooking. Full surface grill level 1 + humidity. Full surface grill level 2 + humidity. Full surface grill + circulated air. Dough proofing. Defrosting. Regenerating.

### Capacity

Automatic door opening. Rotary knob and TFT touch display operation. Clear text display. Option to save individual recipes (incl. core temperature probe). Personalisation of automatic programmes. Information key with use indicators. Side-opening door opens up to 180° angle.

#### Features

- Full surface grill 2000 W behind glass ceramic. 2 removable 1.7 litre water tanks. Misting function, injects additional steam into the cavity Water level warning. Three-point core temperature probe with automatic shut-off and estimation of cooking time. Automatic programmes. Actual temperature display. Automatic boiling point detection. 2 x LED light on the side. Hygienic stainless steel cooking interior. 3 tray levels. Home network integration for digital services (Home Connect) either via cable connection LAN or wireless via WiFi. The use of the Home Connect functionality depends on the Home Connect services, which are not
- available in every country. For further information please check: homeconnect.com.

Safety

Characteristics Color / Material Front Built-in / Free-standing Built-in Door opening Lateral Integrated Cleaning system **Control Panel Material** without panel Door Material Stainless steel behind glass Dimensions 455 x 590 x 540 Dimensions of the packed product (HxWxD) 590 x 660 x 700 Min. required niche size for installation (HxWxD) 450-450 x 560-560 x 550 Cavity dimensions 246 x 501 x 406 Usable volume (of cavity) - NEW (2010/30/EC) 50 Number of interior lights Net weight 47.9 Gross weight 50.2 EAN code 4242006277840 **Connection Rating** 3150 **Fuse protection** 16 Voltage 220-240 Frequency 50

Consumption and connection features

Length electrical supply cord

2022-11-15 Page 1

175

Child lock. Safety shut-off. Cooled housing with temperature protection.

## Cleaning

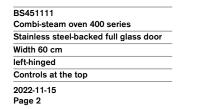
Cleaning programme, fully automatic. Descaling programme for the steam generator Drying program. Automatic drying of the cavity at the end of the cooking process. Strainer filter, removable, Water tank, dishwasher-safe,

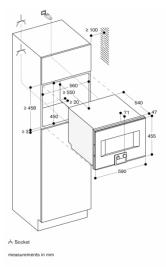
#### Performance

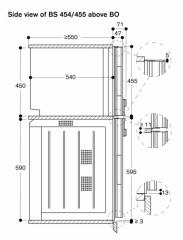
Door hinge not reversible. No other electrical appliances should be installed above the BS. The façade of the appliance extends 47 mm from the furniture cavity. Consider the overhang when planning to open drawers next to the appliance. When planning a corner solution, pay attention to the 90° door opening angle. The mains socket needs to be planned outside the built-in niche. Connection

Total connected load 3.1 KW. Connecting cable 1.8 m with plug. Plan a LAN cable. Power consumption standby/display on 0.8 W. Power consumption standby/display off 0.5 W. Power consumption standby/network 1.8 W. Time auto-standby/display on 20 min. Time auto-standby/display off 20 min. Time auto-standby/network 20 min. Please check the user manual for how to switch off the WiFi module.

# GAGGENAU







measurements in mm

