

## **Color Variants**

RY492504

#### Included accessories

1 x egg box with lid. 1 x ice cube scoop.

## Optional accessories

RA430100

Storage container with transparent lid, anthracite.

RA450000

Mechanical particle filter

RA450010

Activated charcoal filter for water filter system including saturation indicator

## Installation Accessories

RA421912

Stainless steel door panel with handles

RA423340

RA425110

Long stainless steel door handle

RA425910

Short stainless steel door handle

RA428912

RA460000

Installation kit for side-by-side installation (for connecting any two

columns)

RA460013

Connecting element for vertically split fronts (for fridge-freezer combination

with one door) RA464910

Ventilation grill, stainless steel

## **Product Features**

Construction type

Built-in

Number of compressors

Number of independent cooling systems

Width of the product (mm)

908

Height (mm) 2125

Depth of the product

608

Net weight (kg)

220.096

Required cutout size (HxWxD) (mm)

2134.0 x 914.0 x 610

Panel ready

Not possible

Door Hinge

left and right

Adjustable Shelves - Refrigerator

Shelves for Bottles

No

Frost free system

Fridge and freezer

Interior ventilator

Reversible Door Hinge

Power cord length (cm)

Silence level (dBA)

Multi-Flow Air Tower

SUPERCOOL

SUPERFREEZE

Carbon Air Filter

Temperature Controlled Drawer

**Humidity Control Drawer** 

Number of Door Bins - Refrigerator

Adjustable Door Bins - Refrigerator

Tilt-Out Door Bins - Refrigerator

No

Gallon Storage Bins

No. of shelves in fridge

Number of Shelves - Freezer Adjustable Shelves - Freezer

Capacity of Water Tank [I]

# Consumption and connection features

Watts (W) 300

Current (A)

10

Volts (V)

220-240

Frequency (Hz)

50-60 Energy consumption (kWh)

Freezing capacity (kg)

Storage Period in Event of Power

Failure (h)

Approval certificates

CE, VDE

UPC code

Color / Material housing

Panel ready

Not possible

Silence level (dBA)

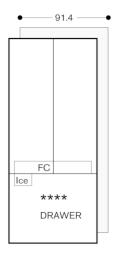
Total annual energy consumption (kWh)

Energy Star® qualified

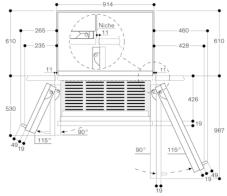
**Power Cord Length** 

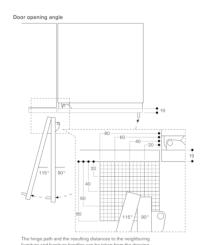
Required cutout size (HxWxD) (in)

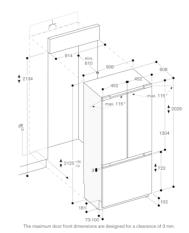




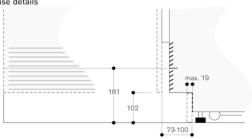
## Wall clearance RB 492/RY 492











In relation to the standard height of the appliance, the height of the toe kick plate is 102 mm. Maximum thickness of the toe kick plate is 19 mm

